Flight Design general aviation GmbH Am Flugplatz 3, D-99820 Hörselberg Hainich, Airfield Eisenach-Kindel Web: <u>www.flightdesign.com;</u> Phone: +49 36920 7530-10 E-mail: <u>airworthiness@flightdesign.com</u>

Service Bulletin

SB-ASTM-CTSW-16 SB-ASTM-CTLS-17 SB-CTLS-ELA-001 SB-ASTM-MC_-04 SB-LTUL-CTSW-15 SB-LTUL-CTLS-14 Revision 00

Date of Initial Publication: **20-Dec-2019** Publication Date of this Revision: **20-Dec-2019**

Service Bulletin

Repair procedure to additional wires protection

SB-ASTM-CTSW-16 SB-ASTM-CTLS-17 SB-CTLS-ELA-001 SB-ASTM-MC_-04 SB-LTUL-CTSW-15 SB-LTUL-CTLS-14

Repeating Symbols:

Please pay attention to the following symbols throughout this document emphasizing particular information.

- ▲ Warning: Identifies an instruction, which if not followed may cause serious injury or even death.
- **Caution:** Denotes an instruction which if not followed, may severely damage the aircraft or could lead to suspension of warranty.
- Note: Information useful for better handling.

1 Planning Information

1.1 Affected Aircraft

Туре:	CT and MC
Model:	CTSW, CTLS, CTLS-ELA, CTSW-LSA, CTLS-LSA, MC
Serial Number:	CTSW:
	E-18-10-55.
	CTLS:
	F-18-10-52, F-18-10-54, F-18-11-03, F-18-11-04, F-19-03-01,
	F-19-04-51, F-19-04-55, F-19-05-01, F-19-05-02, F-19-05-05,
	F-19-05-06, F-19-08-52, F-19-11-01, F-19-11-02, F-19-11-04.
	CTLS-ELA:
	F-18-08-51, F-18-08-52, F-18-11-05, F-19-08-51, F-18-09-01.

	Service Bulletin
Flight Design general aviation GmbH Am Flugplatz 3, D-99820 Hörselberg Hainich, Airfield Eisenach-Kindel Web: <u>www.flightdesign.com;</u> Phone: +49 36920 7530-10 E-mail: <u>airworthiness@flightdesign.com</u>	SB-ASTM-CTSW-16 SB-ASTM-CTLS-17 SB-CTLS-ELA-001 SB-ASTM-MC04 SB-LTUL-CTSW-15 SB-LTUL-CTLS-14 Revision 00
	Date of Initial Publication: 20-Dec-2019 Publication Date of this Revision: 20-Dec-2019

CTSW-LSA: D-19-05-03. CTLS-LSA: F-18-07-02, F-18-07-03, F-18-03-01, F-18-03-02, F-18-09-02, F-18-09-05, F-18-10-50. MC: A-19-01-06.

Applicable Countries: Not limited

1.2 Concurrent Documents

- none -

1.3 <u>Reason</u>

An electrical short circuit occurred due to damage of the wire insulation that lead to contact of the wire to the steel part connected to electrical ground.

1.4 <u>Subject</u>

Repair procedure to additional wires protection for aircraft owners.

1.5 <u>Compliance</u>

This Service Bulletin requires immediate action.

Compliance must be shown within the next 10 hours.

▲ Warning: Non-compliance with these instructions could result in further damages, personal injuries or death.

1.6 Approval

The technical content of this document is approved under the authority of DOA ref. EASA.21J.416

1.7 <u>Type of Maintenance</u>

Line

1.8 <u>Personnel Qualifications</u>

Aircraft owner, case dependent supported by an aircraft inspector as per national regulations.

	Service Bulletin
Flight Design general aviation GmbH Am Flugplatz 3, D-99820 Hörselberg Hainich, Airfield Eisenach-Kindel Web: <u>www.flightdesign.com;</u> Phone: +49 36920 7530-10 E-mail: <u>airworthiness@flightdesign.com</u>	SB-ASTM-CTSW-16 SB-ASTM-CTLS-17 SB-CTLS-ELA-001 SB-ASTM-MC04 SB-LTUL-CTSW-15 SB-LTUL-CTLS-14 Revision 00
	Date of Initial Publication: 20-Dec-2019 Publication Date of this Revision: 20-Dec-2019

1.9 <u>Release to Service</u>

Conduct of this SB must be inspected by an aircraft inspector according to the national applicable regulations for the country of registry of the aircraft.

1.10 Weight and Balance

Not applicable

1.11 <u>References</u>

Not applicable

1.12 Superseded Documents

- none -

1.13 Contact Details

For further information on conduct of this SB, or to report any Safety of Flight or Service Difficulty issues contact your Distributor responsible for your country. Your Distributor can be located via the Flight Design general aviation GmbH website: <u>www.flightdesign.com</u> under "Dealer Location".

In cases where the local distributor is not known or available contact Flight Design general aviation GmbH directly: <u>customer.care@flightdesign.com</u>

Specific contact in USA:

Flight Design USA P.O. Box 325 South Woodstock, CT 06267 Tel: 860 963 7272 / Fax: 860 963 7152 Web: <u>www.flightdesignUSA.com</u> E-Mail: <u>airworthiness@flightdesignUSA.com</u>

In cases where the local distributor is not known or available contact Flight Design general aviation GmbH directly: <u>airworthiness@flightdesign.com</u>.

1.14 Disclaimer

This Service Bulletin has been generated with utmost care. Nevertheless errors and misunderstandings can never be fully excluded. In case of any doubts the applicant of this Service Bulletin is requested to contact Flight Design immediately to clarify the issue.

2 Resources

-none-

Flight Design general aviation GmbH Am Flugplatz 3, D-99820 Hörselberg Hainich, Airfield Eisenach-Kindel Web: <u>www.flightdesign.com</u>; Phone: +49 36920 7530-10 E-mail: <u>airworthiness@flightdesign.com</u>

Service Bulletin

SB-ASTM-CTSW-16 SB-ASTM-CTLS-17 SB-CTLS-ELA-001 SB-ASTM-MC_-04 SB-LTUL-CTSW-15 SB-LTUL-CTLS-14 Revision 00

Date of Initial Publication: **20-Dec-2019** Publication Date of this Revision: **20-Dec-2019**

2.1 Workshop Conditions

-none-

2.2 <u>Parts</u>

-none-

2.3 <u>Materials</u>

Additional wires protection set.

2.4 <u>Tools</u>

Allen key 3 mm Philips screwdriver

2.5 Special Tools

-none-

2.6 <u>Manpower</u>

The described task can be performed within approximately 1 hours (working time).

2.7 <u>Cost</u>

Not applicable

3 Instructions

3.1 <u>General</u>

Inspect wires carefully for an indication of wear on the insulation before you wrap the wires with the tape.

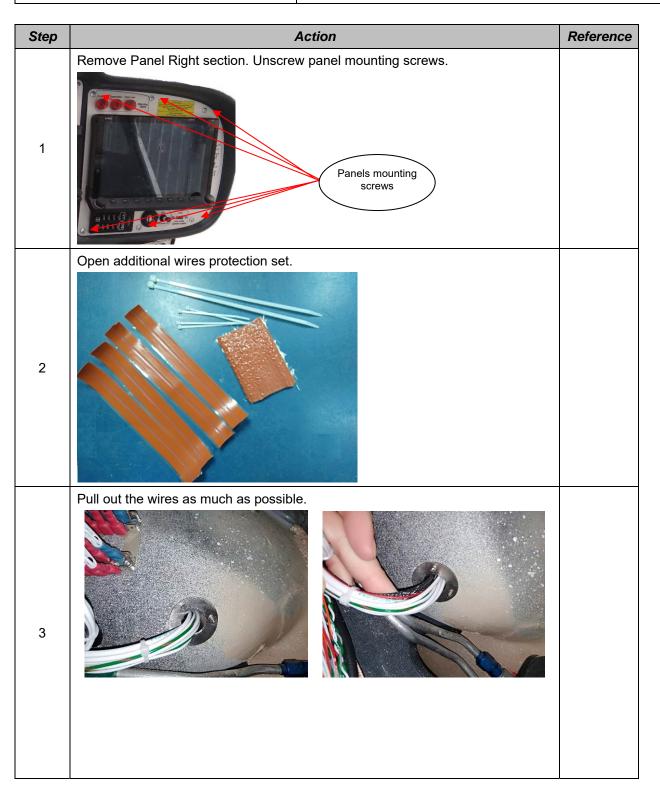
This chapter provides extended explanations for the sequential repair steps. See in the Table.

Flight Design general aviation GmbH Am Flugplatz 3, D-99820 Hörselberg Hainich, Airfield Eisenach-Kindel Web: <u>www.flightdesign.com</u>; Phone: +49 36920 7530-10 E-mail: <u>airworthiness@flightdesign.com</u>

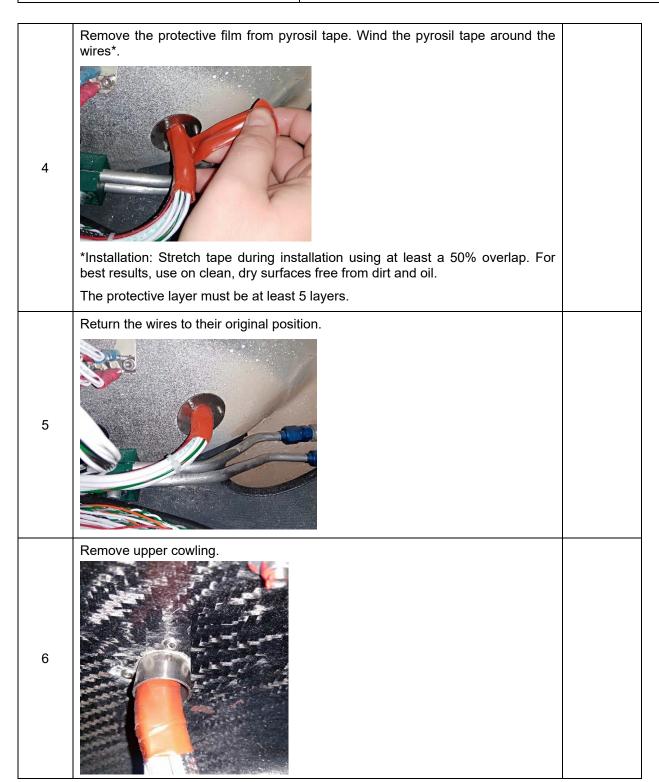
Service Bulletin

SB-ASTM-CTSW-16 SB-ASTM-CTLS-17 SB-CTLS-ELA-001 SB-ASTM-MC_-04 SB-LTUL-CTSW-15 SB-LTUL-CTLS-14 Revision 00

Date of Initial Publication: **20-Dec-2019** Publication Date of this Revision: **20-Dec-2019**



LIFTAIRO **Service Bulletin** FLIGHT DESIGN Flight Design general aviation GmbH SB-ASTM-CTSW-16 Am Flugplatz 3, D-99820 Hörselberg Hainich, SB-ASTM-CTLS-17 Airfield Eisenach-Kindel SB-CTLS-ELA-001 Web: www.flightdesign.com; Phone: +49 36920 7530-10 E-mail: airworthiness@flightdesign.com SB-ASTM-MC_-04 SB-LTUL-CTSW-15 SB-LTUL-CTLS-14 **Revision 00** Date of Initial Publication: 20-Dec-2019 Publication Date of this Revision: 20-Dec-2019




Flight Design general aviation GmbH Am Flugplatz 3, D-99820 Hörselberg Hainich, Airfield Eisenach-Kindel Web: <u>www.flightdesign.com;</u> Phone: +49 36920 7530-10 E-mail: <u>airworthiness@flightdesign.com</u>

Service Bulletin

SB-ASTM-CTSW-16 SB-ASTM-CTLS-17 SB-CTLS-ELA-001 SB-ASTM-MC_-04 SB-LTUL-CTSW-15 SB-LTUL-CTLS-14 Revision 00

Date of Initial Publication: **20-Dec-2019** Publication Date of this Revision: **20-Dec-2019**



	Service Bulletin
Flight Design general aviation GmbH	SB-ASTM-CTSW-16
Am Flugplatz 3, D-99820 Hörselberg Hainich, Airfield Eisenach-Kindel Web: <u>www.flightdesign.com</u> ; Phone: +49 36920 7530-10	SB-ASTM-CTLS-17 SB-CTLS-ELA-001
E-mail: airworthiness@flightdesign.com	SB-ASTM-MC04
	SB-LTUL-CTSW-15
	SB-LTUL-CTLS-14
	Revision 00
	Date of Initial Publication: 20-Dec-2019 Publication Date of this Revision: 20-Dec-2019

8	Remove the protective film from pyrosil tape. Wind the pyrosil tape around the wires*.	
9	Install Panel Right section and apper cowling.	

3.2 Documentation

Conduct of this SB must be logged in the aircraft log book with date and signature of the responsible Person conducting the SB. National regulations have to be considered.

4 Appendix

4.1 Changes to Previous Revision

Original Issue – no changes

4.2 Feedback Template

For further information or of Flight Service Difficulty issues FLIGHT DESIGN general aviation GmbH directly: airworthiness@flightdesign.com or info@flightdesign.com. Flight Design will assist solve any problem with your aircraft.

	Service Bulletin
Flight Design general aviation GmbH	SB-ASTM-CTSW-16
Am Flugplatz 3, D-99820 Hörselberg Hainich, Airfield Eisenach-Kindel Web: <u>www.flightdesign.com;</u> Phone: +49 36920 7530-10	SB-ASTM-CTLS-17 SB-CTLS-ELA-001
E-mail: airworthiness@flightdesign.com	SB-ASTM-MC04
	SB-LTUL-CTSW-15
	SB-LTUL-CTLS-14
	Revision 00
	Date of Initial Publication: 20-Dec-2019 Publication Date of this Revision: 20-Dec-2019

This form has to be used to coordinate with Flight Design the required spare parts and to communicate the completion of the SB listed in the header of this page.

Submission can be done by mail, Fax or as scanned copy by e-mail to Flight Design GmbH (see header of this page) or to your national Flight Design Distributor who will forward the information for you.

	Information	<u>to obtain spare parts</u>	
Aircraft Typ		CT	
Model:		CT	
Serial Num	iber:		
Aircraft Ow	ner, Name and Address:		
Check que	stion 1	Yes	No
Check que			
Check Que	estion 2	Yes	No
Conduct of	Confirmat this SB has been done at the	tion of Completion following workshop:	
Responsib	le Mechanic:		
 Date:	Location:	Signature: _	
Warning:	As long as the form has not considered not complied-wit		